# SAMPLE STUDENTS FEEDBACK QUESTIONAIRE ON CURRICULUM

- 1. Content of Syllabi of the Courses
  - 1. Excellent
  - 2. Very Good
  - 3. Good
  - 4. Poor
- 2. Extent of Syllabi covered in the Staff
  - 1. Excellent
  - 2. Very Good
  - 3. Good
  - 4. Poor
- 3. Learning Value(Interms of Knowledge,Concepts,Manual Skills,Analytical abilities and Broadening perspectives)
  - 1. Excellent
  - 2. Very Good
  - 3. Good
  - 4. Poor
- 4. Student Teacher Interaction
  - 1. Excellent
  - 2. Very Good
  - 3. Good
  - 4. Poor
- 5. Stimulation for Innovative thinking
  - 1. Excellent
  - 2. Very Good
  - 3. Good
  - 4. Poor

- 6. Clarity and Relevance of textual reading material and delivery of syllabi in the class
  - 1. Excellent
  - 2. Very Good
  - 3. Good
  - 4. Poor
- 7. Relevance of additional source material (Library)
  - 1. Excellent
  - 2. Very Good
  - 3. Good
  - 4. Poor
- 8. The syllabus of each course was
  - 1. Excellent
  - 2. Very Good
  - 3. Good
  - 4. Poor
- 9. Depth of the course content including project work
  - 1. Excellent
  - 2. Very Good
  - 3. Good
  - 4. Poor
- 10. Use of teaching aids and ICT in the class to facilitate teaching
  - 1. Excellent
  - 2. Very Good
  - 3. Good
  - 4. Poor

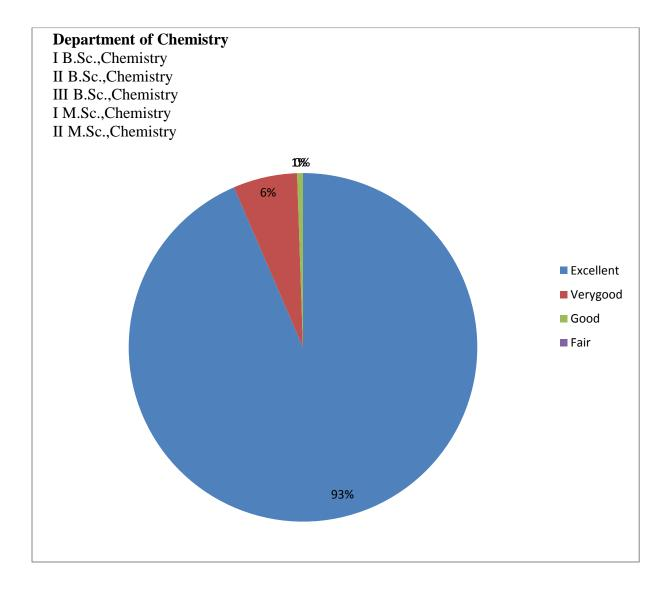
S.No	Department	Excellent	Very good	Good	Fair
1.	Chemistry	103	17	6	2
2.	Mathematics(A)	163	19	12	0
3.	Commerce (A)	173	11	1	0
4.	Economics	102	19	3	0
5.	History	87	3	4	0
6.	Zoology	102	12	7	1
7.	Physics	49	4	0	0
8.	BBA	113	16	3	0
9.	Bio Chemistry	35	1	0	0
10.	Commerce (SF)	179	12	3	0

#### **OVERALL CURRICULUM FEEDBACK REPORT**

11.	Computer Science	144	9	3	0
12.	Tamil	44	2	3	0
13.	English	47	9	6	2
14.	B.Voc.,Marine	21	2	1	1
15.	Geology	22	7	1	0
16.	B.Voc.,Software	27	3	0	0

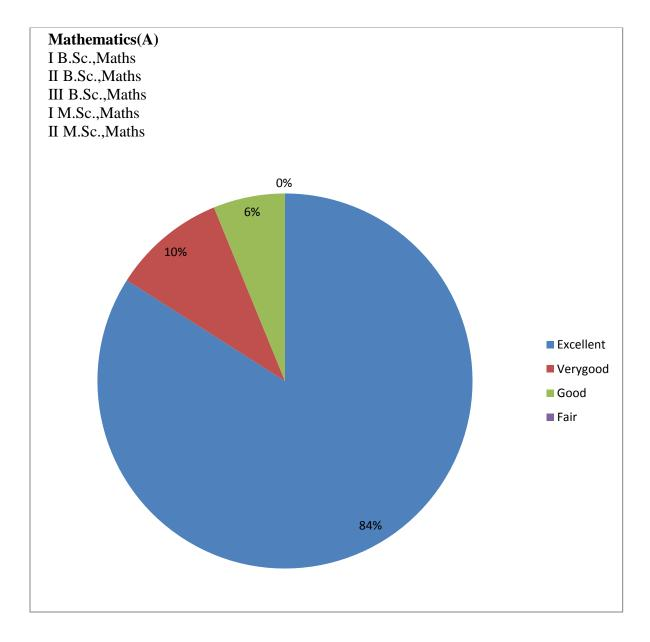
#### **DEPARTMENT OF CHEMISTRY**

Department	Excellent	Very good	Good	Fair
Chemistry	103	17	6	2



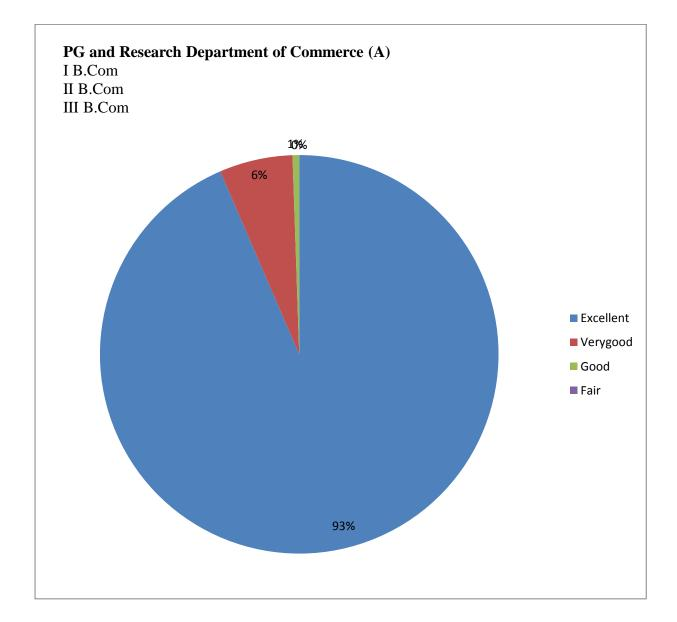
Name of Department	Excellent	Very good	Good	Poor
Mathematics(A)	163	19	12	0

# **PG DEPARTMENT OF MATHEMATICS (A)**



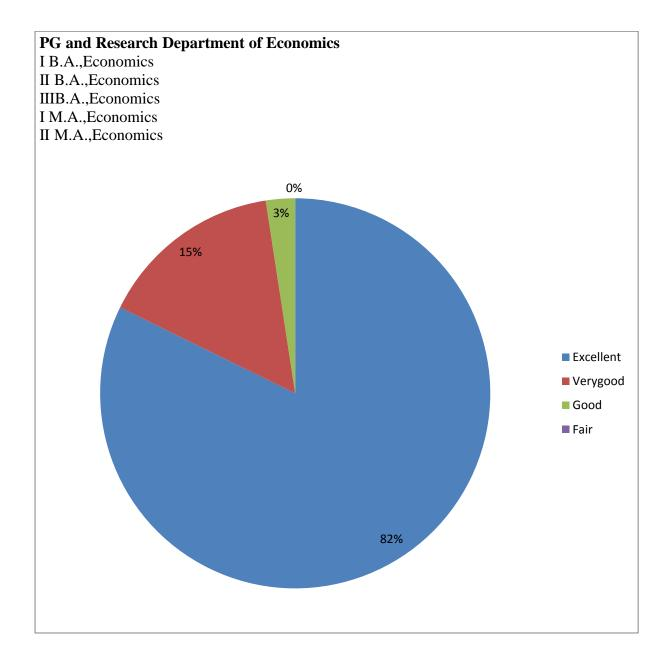
## PG AND RESEARCH DEPARTMENT OF COMMERCE (SF)

Name of Department	Excellent	Very good	Good	Poor
Commerce (A)	173	11	1	0



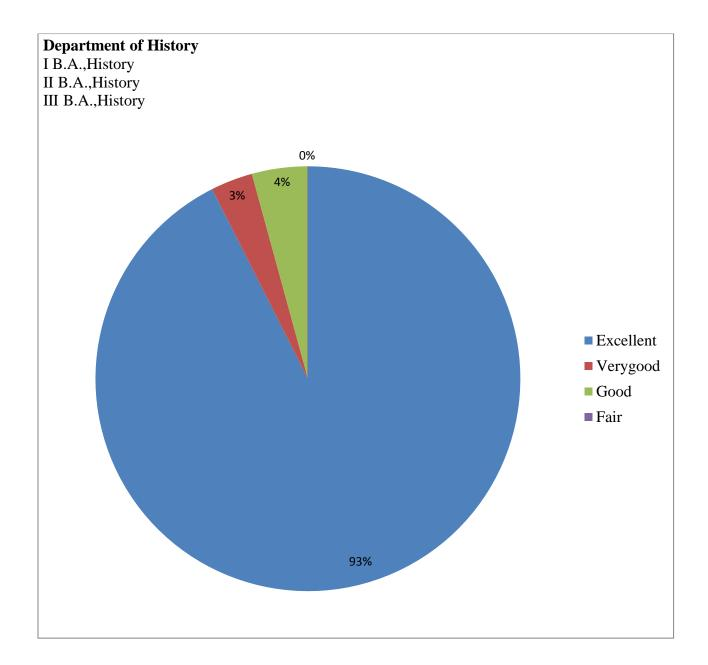
### PG AND RESEARCH DEPARTMENT OF ECONOMICS

Name of Department	Excellent	Very good	Good	Poor
Economics	102	19	3	0



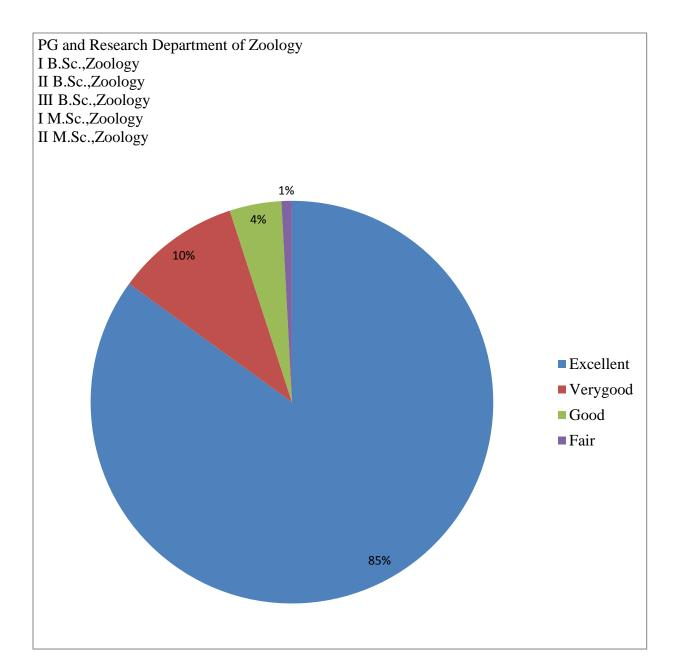
### **DEPARTMENT OF HISTORY**

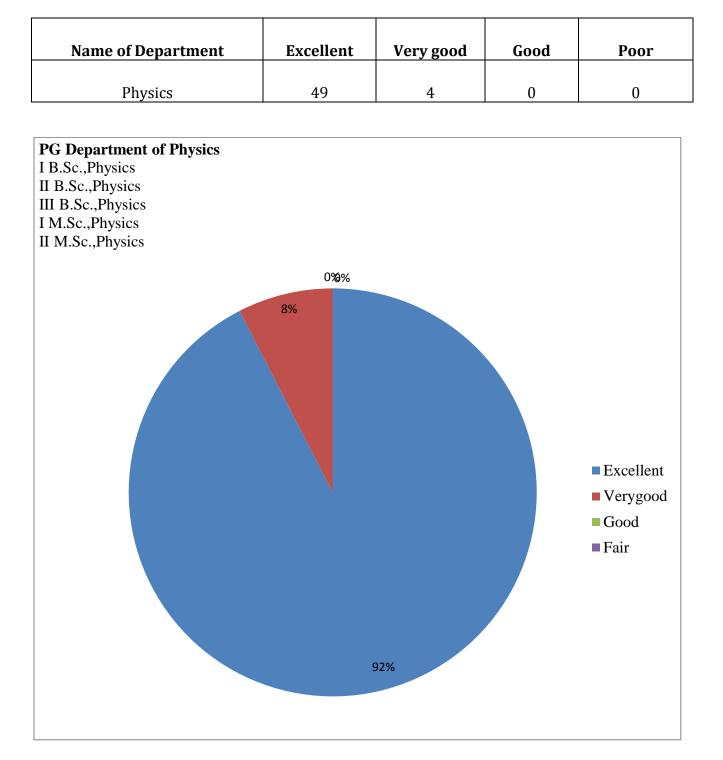
Name of Department	Excellent	Very good	Good	Poor
History	87	3	4	0



### PG AND RESEARCH DEPARTMENT OF ZOOLOGY

Name of Department	Excellent	Very good	Good	Poor
Zoology	102	12	7	1

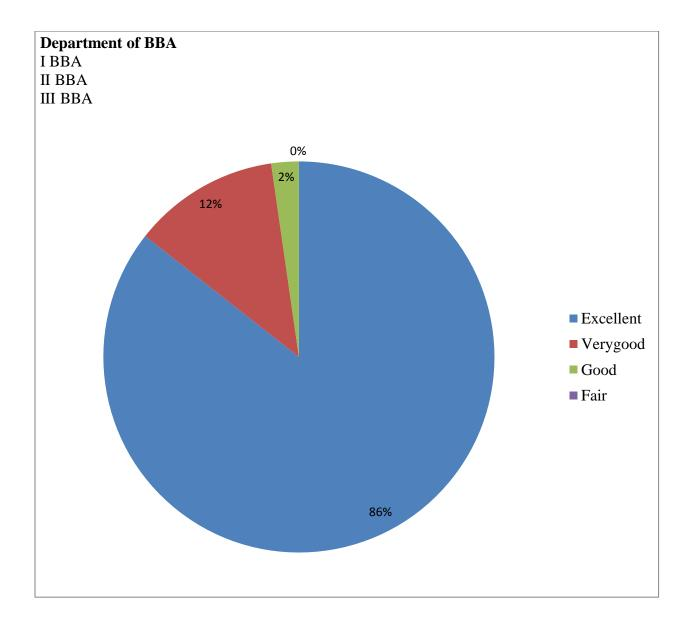




### **PG DEPARTMENT OF PHYSICS**

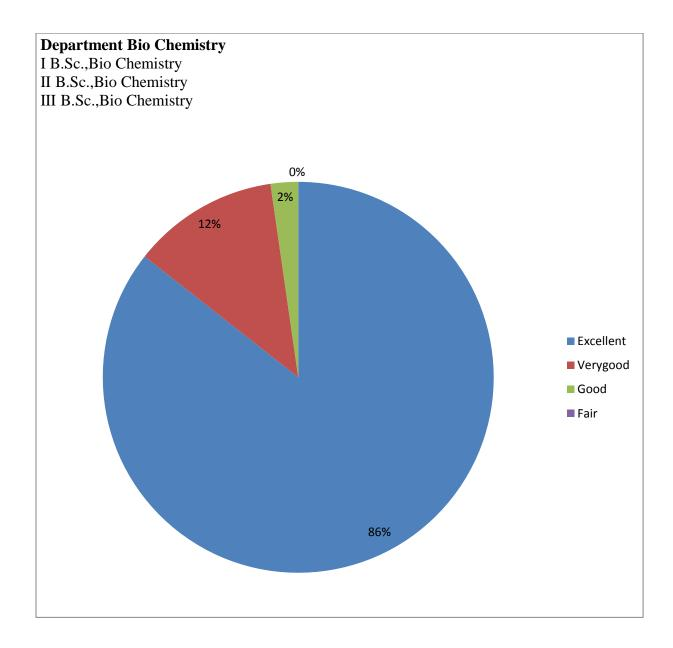
# **DEPARTMENT OF BBA**

Name of Department	Excellent	Very good	Good	Poor
BBA	113	16	3	0



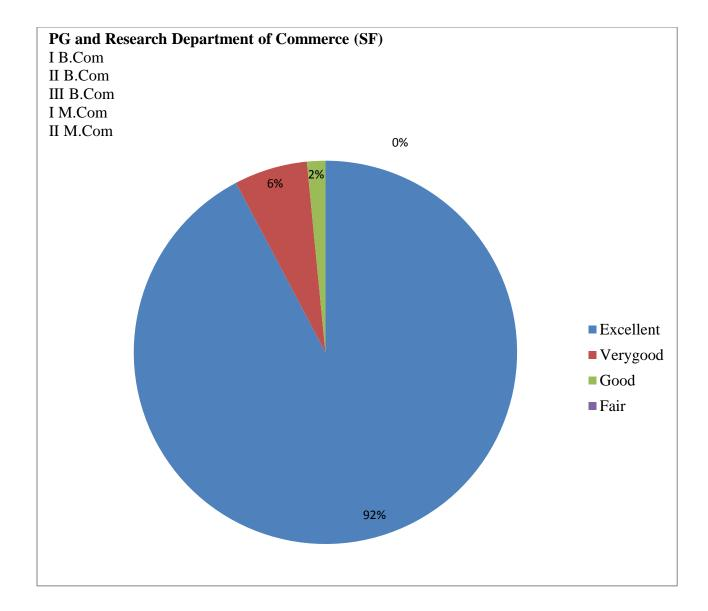
## **DEPARTMENT BIO CHEMISTRY**

Name of Department	Excellent	Very good	Good	Poor
Bio Chemistry	35	1	0	0



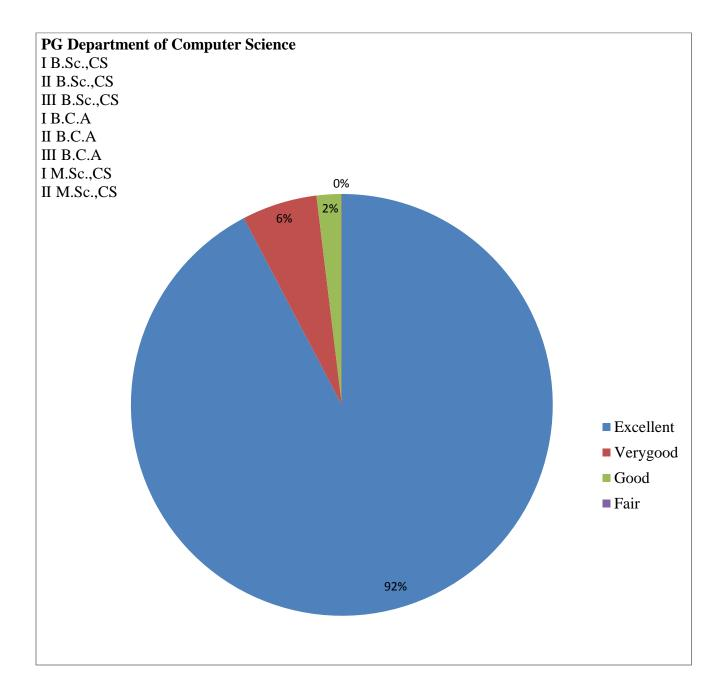
# PG AND RESEARCH DEPARTMENT OF COMMERCE (SF)

Name of Department	Excellent	Very good	Good	Poor
Commerce (SF)	179	12	3	0



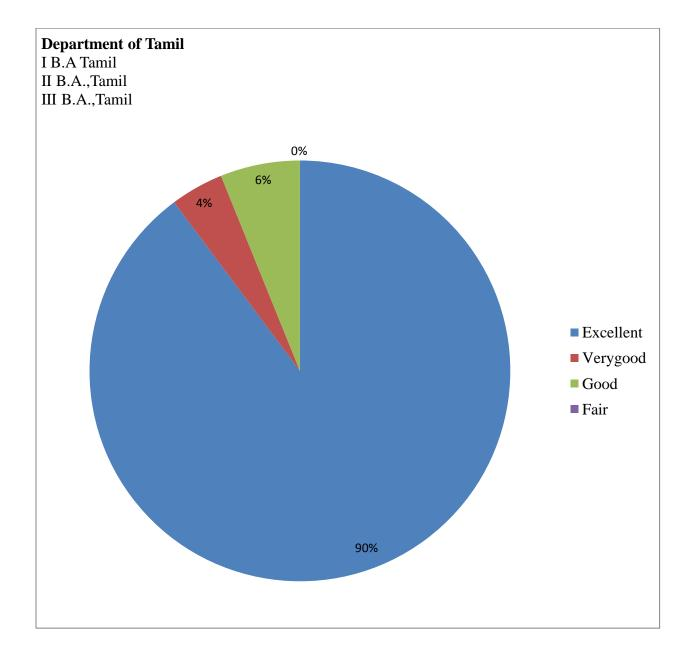
# **PG DEPARTMENT OF COMPUTER SCIENCE**

Name of Department	Excellent	Very good	Good	Poor
Computer Science	144	9	3	0



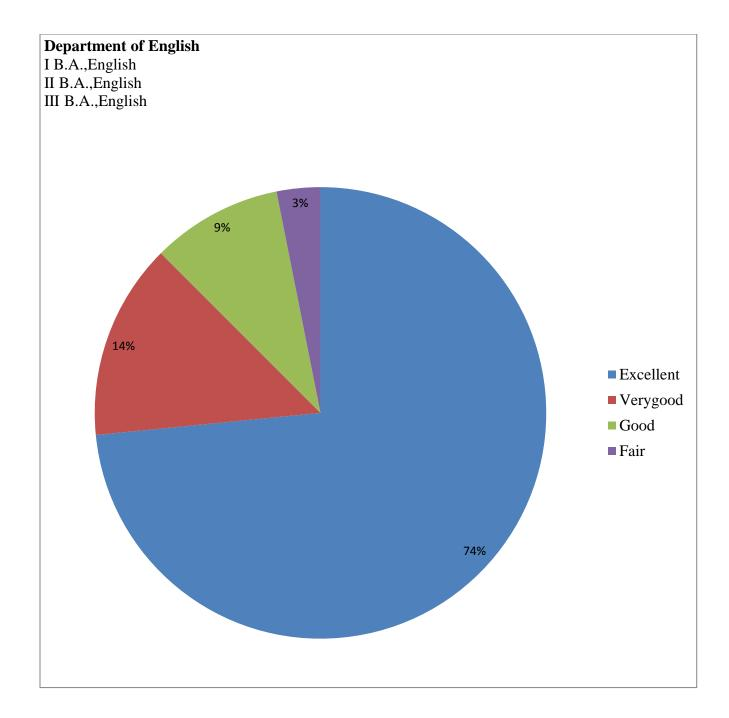
#### **DEPARTMENT OF TAMIL**

Name of Department	Excellent	Very good	Good	Poor
Tamil	44	2	3	0



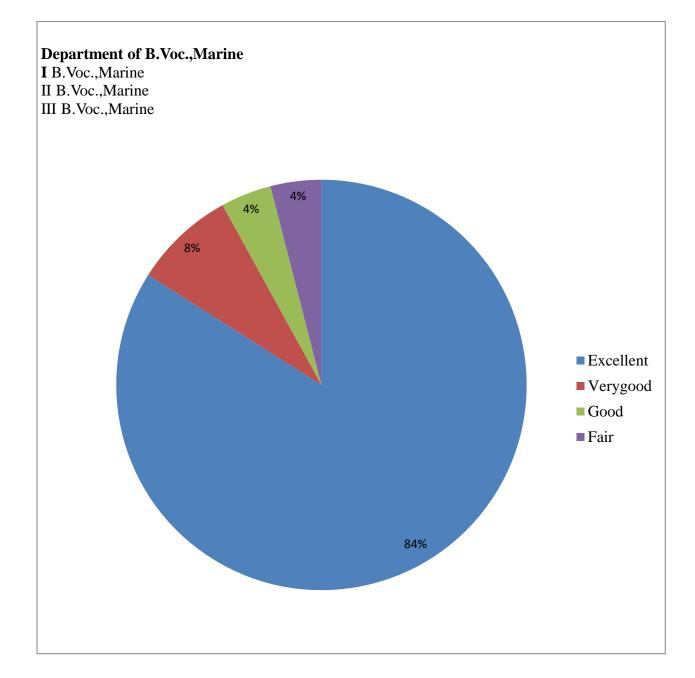
#### **DEPARTMENT OF ENGLISH**

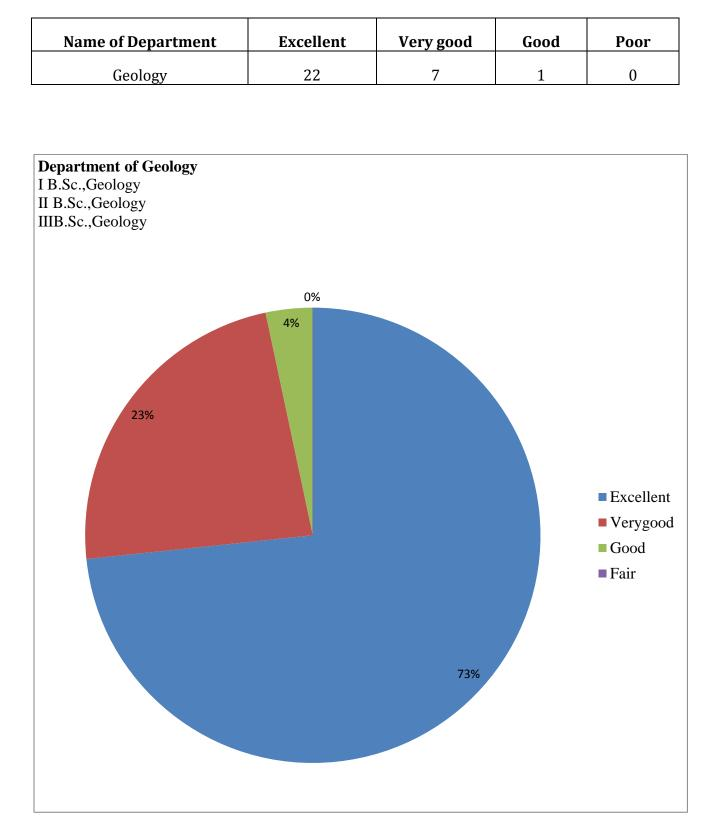
Name of Department	Excellent	Very good	Good	Poor
English	47	9	6	2



# DEPARTMENT OF B.VOC., MARINE FOOD PROCESSING AND PRESERVATION TECHNOLOGY

Name of Department	Excellent	Very good	Good	Poor
B.Voc.,Marine	21	2	1	1





### **DEPARTMENT OF GEOLOGY**

# DEPARTMENT OF B.VOC., SOFTWARE IN MULTIMEDIA AND ANIMATION

